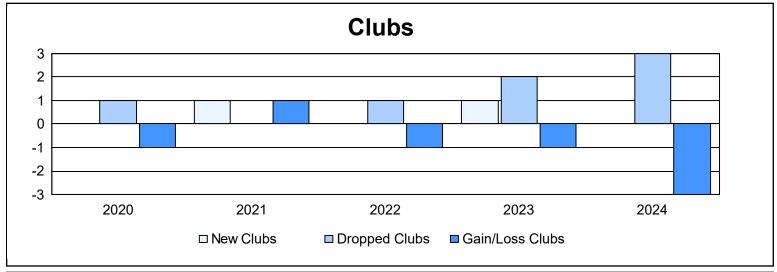
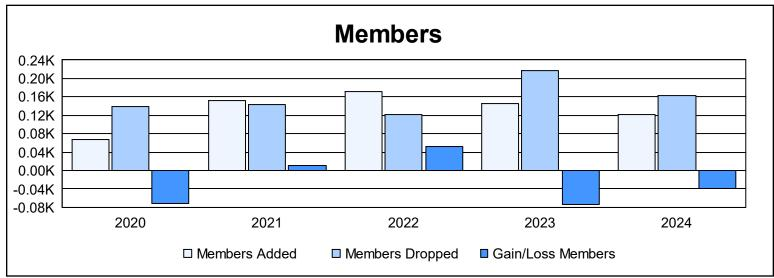
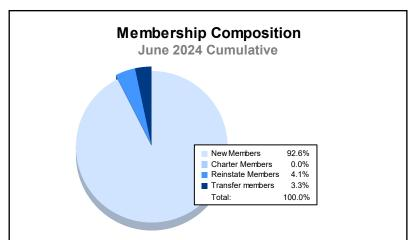
District LA 2

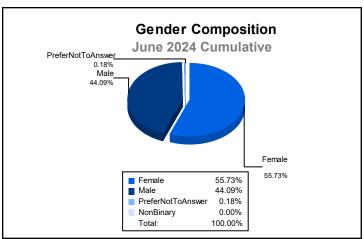
As of June 2024 Cumulative

Year	New Clubs	Dropped Clubs	Gain/ Loss Clubs	New Members	Charter Members	Reinstate Members	Transfer Members	Total Member Added	Total Members Dropped	Gain/ Loss Members
2019-2020	0	1	-1	64	0	3	0	67	139	-72
2020-2021	1	0	1	113	34	5	1	153	143	10
2021-2022	0	1	-1	156	1	3	12	172	121	51
2022-2023	1	2	-1	88	28	28	1	145	218	-73
2023-2024	0	3	-3	113	0	5	4	122	162	-40
Average	0	1	-1	107	13	9	4	132	157	-25









MBR0065 Page 2 of 2 9/11/2024 1:36:33PM